



SAFE HARBOR



This presentation has been prepared by Kellton Tech Solutions Limited solely to provide information about the Company.

No representation or warranty, express or implied is made as to, and no reliance should be placed on, the fairness, accuracy, completeness or correctness of such information or opinions contained herein. None of the Company nor any of its respective affiliates, advisers or representatives, shall have any liability whatsoever (in negligence or otherwise) for any loss howsoever arising from any use of this presentation or its contents or otherwise arising in connection with this presentation.

The information contained in this presentation is only current as of its date. The Company may alter, modify or otherwise change in any manner the content of this presentation, without obligation to notify any person of such revision or changes. Certain statements made in this presentation may not be based on historical information or facts and may be "forward-looking statements", including those relating to the Company's general business plans and strategy, its future financial condition and growth prospects, and future developments in its industry and its competitive and regulatory environment. Actual results may differ materially from these forward-looking statements due to a number of factors, including future changes or developments in the Company's business, its competitive environment, information technology and political, economic, legal and social conditions in India.

Please note that this presentation is based on the publicly available information on Kellton Tech including but not limited to Company's website and Annual Reports.

This communication is for general information purposes only, without regard to specific objectives, financial situations and needs of any particular person. Please note that investments in securities are subject to risks including loss of principal amount.

This presentation does not constitute an offer or invitation to purchase or subscribe for any shares in the Company and neither any part of it shall form the basis of or be relied upon in connection with any contract or commitment whatsoever.

AGENDA



Performance Highlight

Financial Performance

HIGHLIGHTS OF THE QUARTER – Q2FY18



- ➤ Kellton Tech ranked number 23 fastest growing technology company on the Deloitte Technology Fast50 India 2017
- ➤ Kellton Tech has been listed among the "56 Most Highly Recommended Companies in the World" by Clutch

Q2 FY18 – HIGHLIGHTS



➤ Financial Highlights:

✓ Total revenue of Rs 1,852.5 million; up 5.4% QoQ and up 22.6% YoY

➤ Profit:

- ✓ EBITDA was at Rs 280.0 million; up 9.6% QoQ and up 34.6% YoY
- ✓ EBITDA Margin stood at 15.1%
- ✓ Net Profit stood at Rs 149.6 million; up 2.4% QoQ and up 15.6% YoY
- ✓ PAT Margin of 8.1%
- ✓ EPS was at Rs 3.17; up 2.3% QoQ and up 15.3% YoY

Note: 1. Financial performance Q2FY18, Q1FY18 and Q2FY17 are as per IND AS

H1 FY18 – HIGHLIGHTS



➤ Financial Highlights:

✓ Total revenue of Rs 3,610.7 million; up 23.8% YoY

➤ Profit:

- ✓ EBITDA was at Rs 535.6 million; up 34.0% YoY
- ✓ EBITDA Margin stood at 14.8%
- ✓ Net Profit stood at Rs 295.8 million; up 18.2% YoY
- ✓ PAT Margin of 8.2%
- ✓ EPS was at Rs 6.26; up 17.7% YoY

Note: 1. Financial performance Q2FY18, Q1FY18 and Q2FY17 are as per IND AS

NEW CLIENT WINS – Q2 FY18



Acquired 6 new clients, prominent of them are:









A leading financial firm

An end-to-end digital transformation solution that enabled high net worth individuals manage their wealth along with key financial trends and investment opportunities

Digital Learning Program

Implementing the 'Early Digital Learning Program (EDLP)' project for the Republic of Mauritius. The project involves Supply, Commissioning, and Maintenance of a Tablet-based learning program in Mauritius

A leading manufacturer

Developed a customer-centric and intelligent digital platform for one of the leading manufacturer of electric motors, mechanical, and electrical motion controls and power generation products

A leading pharmacy store chain

Developed a revolutionary, one-stop health care platform dedicated to extend the horizons of healthcare facilities and services

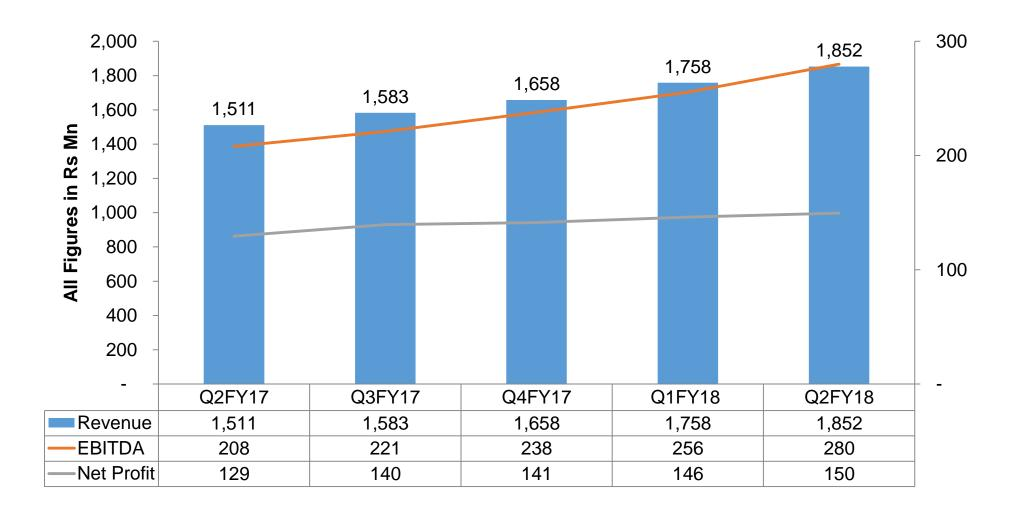
AGENDA



- Performance Highlight
- Financial Performance

FINANCIAL SUMMARY – Q2 FY18

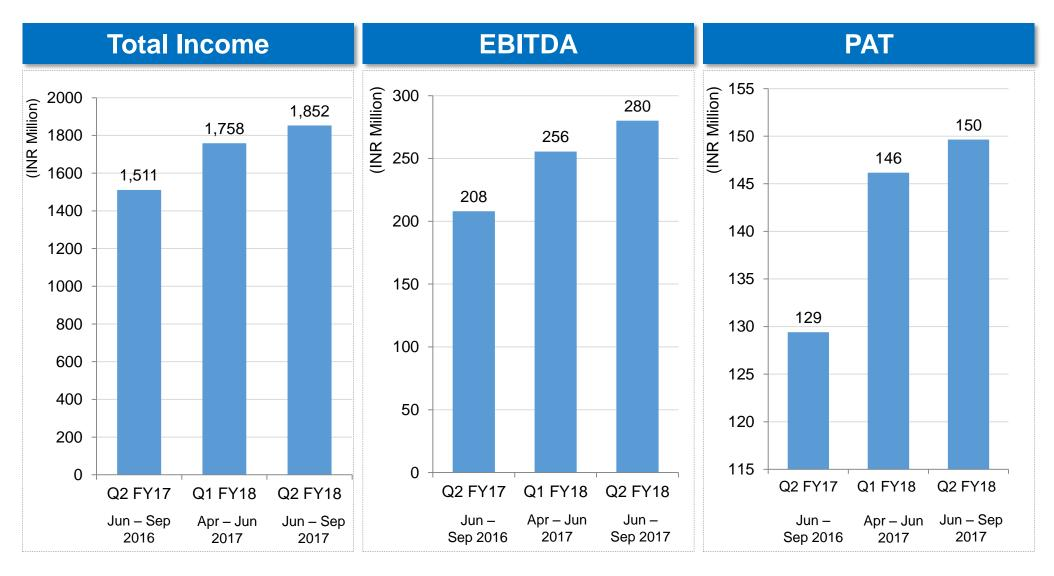




Note: 1. Q3FY17 and Q4FY17 are as per old accounting standard, this may change based on IND As requirement

FINANCIAL SUMMARY – Q2 FY18





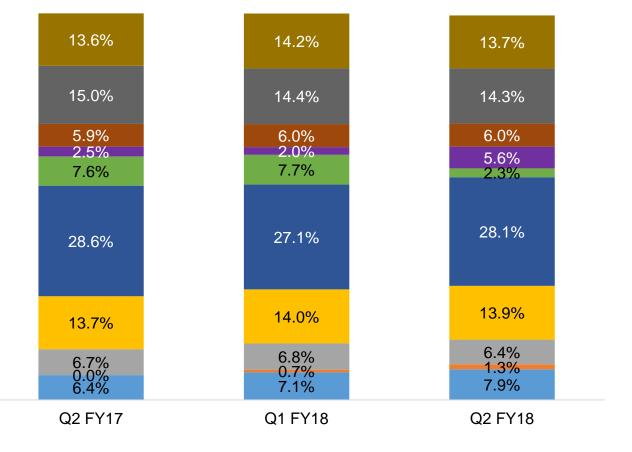
Note: 1). Financial performance Q2FY18, Q1FY18 and Q2FY17 are as per IND AS

REVENUE BY INDUSTRY – Q2 FY18



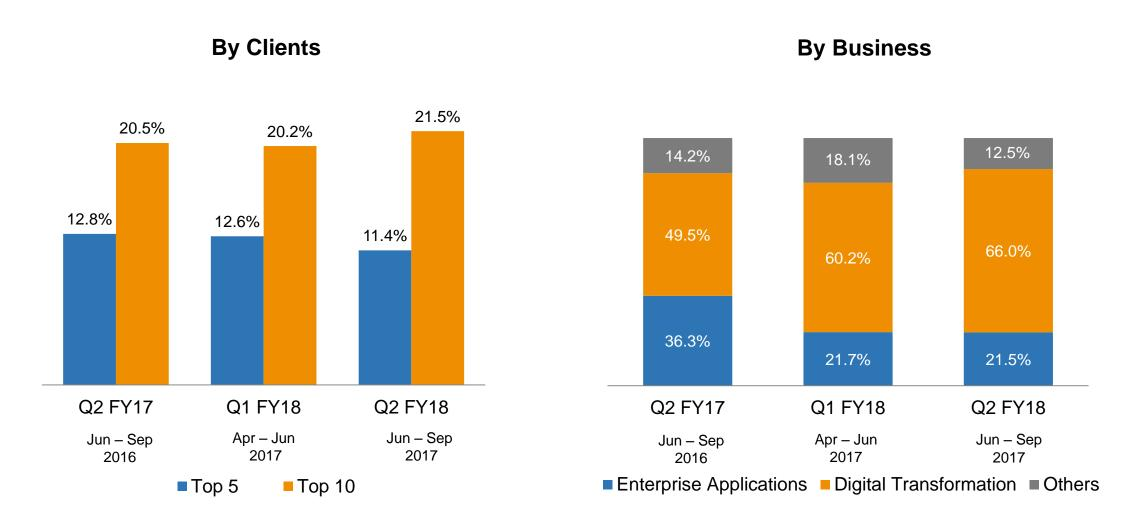


- Professional Services/Business Services
- Others, Aviation & NGO
- Media & Entertainment
- Manufacturing
- Information Services & Technology
- Healthcare & Life Sciences
- Energy & Utilities
- Education
- BFSI



REVENUE ANALYSIS – Q2 FY18

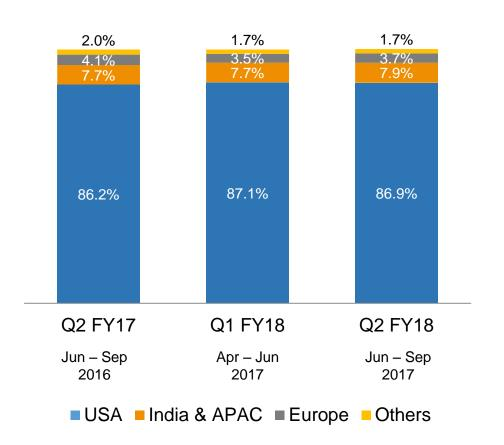




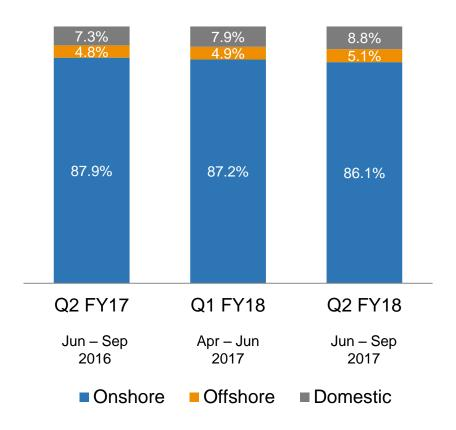
REVENUE ANALYSIS – Q2 FY18



By Geography



By Delivery Location





©2017 Kellton Tech Solutions Limited, All Rights Reserved.

Kellton Tech Solutions Limited Logo is trademarks of Kellton Tech Solutions Limited

In addition to Company data, data from market research agencies, Stock Exchanges and industry publications has been used for this presentation. This material was used during an oral presentation; it is not a complete record of the discussion. This work may not be used, sold, transferred, adapted, abridged, copied or reproduced in whole on or in part in any manner or form or in any media without the prior written consent. All product names and company names and logos mentioned herein are the trademarks or registered trademarks of their respective owners.